

82,000 sq. ft. of Industrial Space For Lease

1085 Old Country Rd, Westbury



Specifications:

Building Size: 112,000 sq. ft. Lot Size: 7.11 Acres Office Space: BTS 25%

Ceiling Height 1: 30.0' @ 30,000 sq. ft.

Ceiling Height 2: 18.0' @ 52,000 sq. ft.

Loading: 10 Dock(s), 4 Drive-in(s)

Power: 4,000 + 2,500 amps

A/C: BTS Sewers: Yes **Pricing and Timing:**

Occupancy: 6-8 Mos Lease Price: Negotiable

Taxes: \$306,993.00 (\$2.74/sq.

ft.)

Suite A • Redeveloped 112,000sf high bay logistics facility • Office entry/shrowroom area • 6 (8'x12'), 2 (8'x10') and 2 (9'x10") loading docks; 3 (10'x10') and 1 (12'x14') drive-ins • High ceilings • 2 additional contiguous acres can be made available • Easy access to LIE

For more information please contact: Schacker Realty 631-293-3700 info@schackerrealty.com





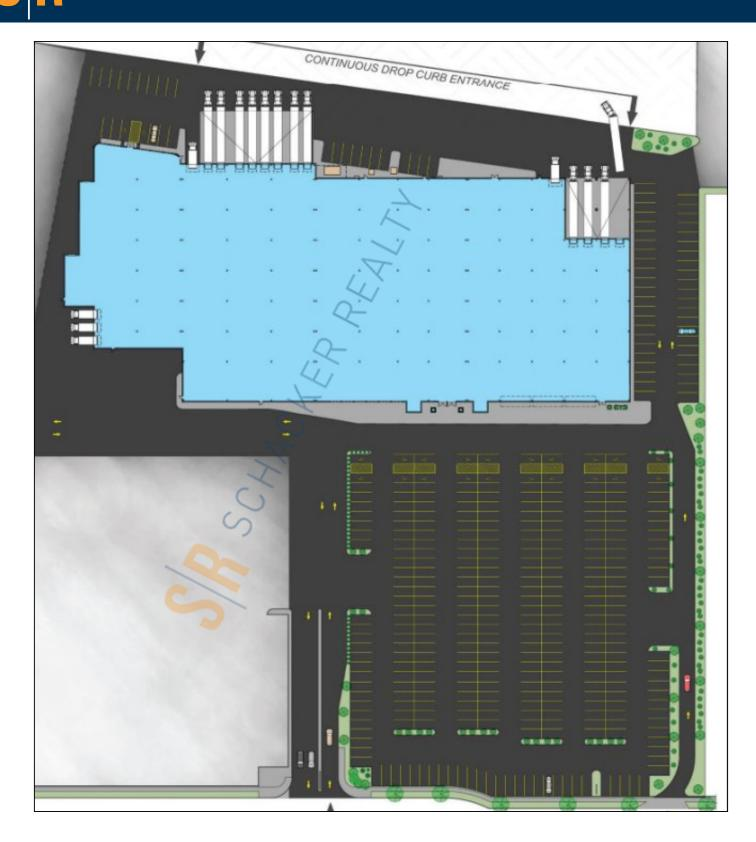






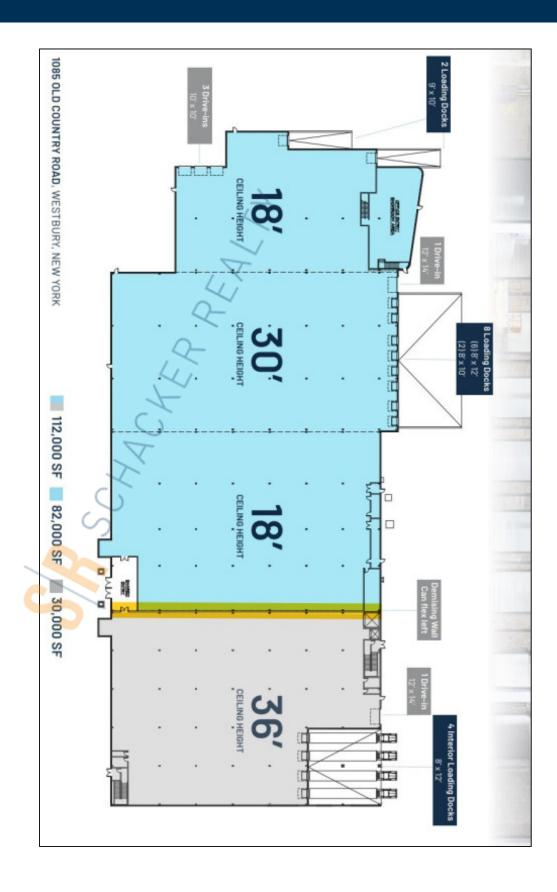
All information is subject to errors, omissions, modification, and withdrawal.

Measurements may be estimates and information shown should not be relied upon without independent verification.



All information is subject to errors, omissions, modification, and withdrawal.


Measurements may be estimates and information shown should not be relied upon without independent verification.



All information is subject to errors, omissions, modification, and withdrawal.

Measurements may be estimates and information shown should not be relied upon without independent verification.





All information is subject to errors, omissions, modification, and withdrawal.

Measurements may be estimates and information shown should not be relied upon without independent verification.