

112,000 sq. ft. of Industrial Space For Lease Minimum Division 55,000 sq. ft. 1085 Old Country Rd, Westbury



Specifications:	X
Building Size:	112,000 sq. ft. 🛛 🔨
Lot Size:	7.11 Acres
Office Space:	BTS 25%
Ceiling Height 1:	36.0' @ 30,000 sq. ft.
Ceiling Height 2:	30.0' @ <mark>30,0</mark> 00 sq. ft.
Loading:	14 Dock(s), 5 Drive-in(s)
Power:	4,000 + 2,500 amps
A/C:	BTS
Parking:	375+
Sewers:	Yes
Jeweis.	162


Pricing and Timing:Occupancy:ImmediatelyLease Price:NegotiableTaxes:\$306,993.00 (\$2.74/sq.
ft.)

Redeveloped 112,000sf high bay logistics facility • 2 additional contiguous acres with 209 additional stalls can be made available • Excellent loading including 4 covered docks • Easy access to LIE • Divisions up to 30,000sf and 82,000sf

For more information please contact: Schacker Realty 631-293-3700 info@schackerrealty.com



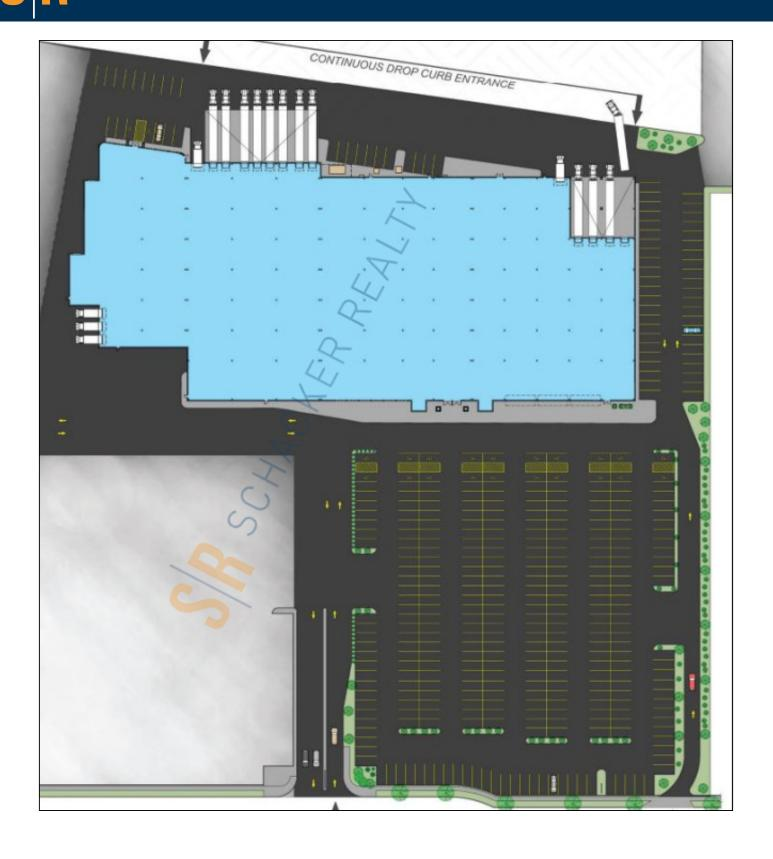
1085 Old Country Rd, Westbury



For more information please contact: Schacker Realty 631-293-3700 info@schackerrealty.com

1085 Old Country Rd, Westbury

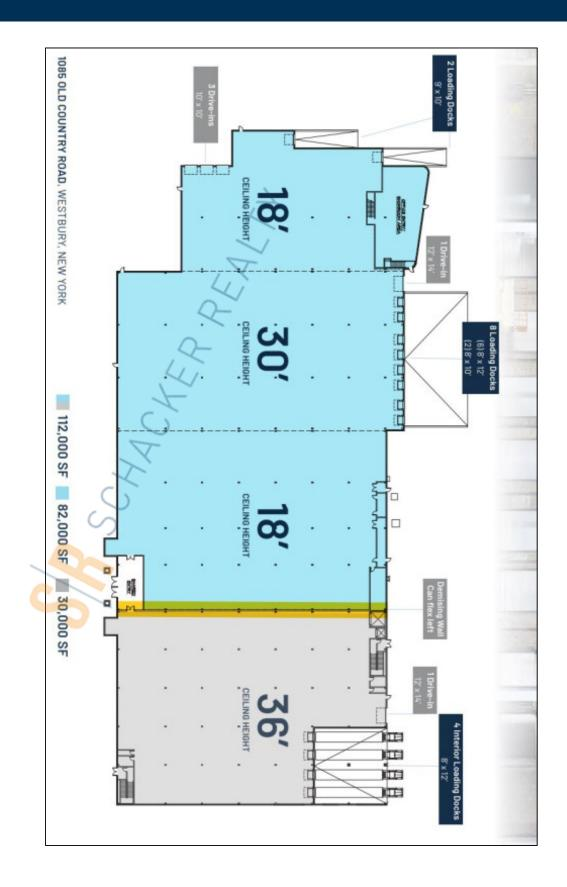
SCHACKER REALTY



For more information please contact: Schacker Realty 631-293-3700 info@schackerrealty.com

SCHACKER REALTY


1085 Old Country Rd, Westbury



For more information please contact: Schacker Realty 631-293-3700 info@schackerrealty.com

1085 Old Country Rd, Westbury

SCHACKER REALTY



For more information please contact: Schacker Realty 631-293-3700 info@schackerrealty.com